1412058

https://www.phoenixcontact.com/au/products/1412058

DCONTA

Please be informed that the data shown in this PDF document is generated from our online catalog. Please find the complete data in the user documentation. Our general terms of use for downloads are valid.



Distributor box, application: Standard, connection method: M12 socket Plastic, number of slots: 4, number of positions: 5, coding: A, slot assignment: Double, status display: yes, PNP; master cable connection: Push-in-/Spring-cage connection 180°, shielding: no

Your advantages

- · Safety in the field, thanks to molded housing and high degree of protection
- · Convenient: increased machine availability thanks to quick and easy diagnostics
- · Save space: distributor box with double occupancy for two sensors in one slot
- · Save time, thanks to installation with SPEEDCON fast locking system
- · Flexible: distributor box with connector hood for on-site assembly

Commercial data

Item number	1412058
Packing unit	1 рс
Minimum order quantity	1 pc
Sales key	AF3CBC
Product key	AF3CBC
Catalog page	Page 262 (C-2-2019)
GTIN	4046356958127
Weight per piece (including packing)	153.8 g
Weight per piece (excluding packing)	147.693 g
Customs tariff number	85366990
Country of origin	PL

1412058

https://www.phoenixcontact.com/au/products/1412058



Technical data

Notes

Assembly note	NOTE: Observe the permissible bending radii when routing cables, since the degree of protection may be at risk if the bending forces are too high. Reduce mechanical loads upstream of the connector, e.g., by using cable ties.
Note on application	Unused slots are to be sealed off prior to commissioning. Suitable sealing elements are to be found under "Accessories".

Product properties

Product type	Distributor box
Application	Standard
Number of positions	5
Number of slots	4
Coding	A
LED	yes

System properties

Local diagnostics	
Monitored function	Supply voltage
Optical representation	Green LED

Electrical properties

Max. operating voltage U _{max}	30 V DC
Local diagnostics	Supply voltage Green LED
	Status display I/O Yellow LED
Nominal voltage U _N	24 V DC
Rated current, total	8 A (Higher ratings can be achieved with different configurations)
Max. current carrying capacity per path	2 A
Current carrying capacity per slot	4 A

Connection data

Conductor connection	
Sensor/actuator connection system	M12 socket
Conductor cross section Flexible signal line	0.2 mm ² 1 mm ²
Conductor cross section Flexible power supply	0.2 mm ² 1 mm ²
Connection cross section AWG Flexible signal line	24 16
Connection cross section AWG Flexible power supply	24 16
Stripping length Signal line	8 mm
Stripping length Power supply	8 mm
Stripping length of the sheath	50 mm (Master cable)
Tightening torque, cover screw	1 Nm



https://www.phoenixcontact.com/au/products/1412058

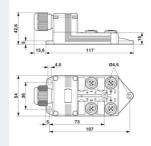
Tightening torque slot sensor/actuator cable	0.4 Nm
Tightening torque of mounting screw for fixing the housing	0.5 Nm
Tightening torque, union nut	2.5 Nm
Pin assignment	
Slot/position = Wire color or connection	1 / 4 (A) = WH
	1 / 2 (B) = GYPK
	2 / 4 (A) = GN
	2 / 2 (B) = RDBU
	3 / 4 (A) = YE
	3 / 2 (B) = WHGN
	4 / 4 (A) = GY
	4 / 2 (B) = BNGN
	1-4 / 1 (+ 24 V) = BN
	1-4 / 3 (0 V) = BU

Signaling

Status display present	yes
------------------------	-----

Dimensions

Dimensional drawing



1-4 / 5 (PE) = GNYE

Width	54 mm
Height	43 mm
Length	117 mm

Material specifications

Material Threaded sleeve	PBT
Material Housing	PBT
Material Molding compound	PUR
Flammability rating according to UL 94	VO
Seal material O-ring	NBR
Contact material	Cu alloy
Contact surface material	gold-plated
Contact carrier material	PA
Material of the contact carrier on the master cable side	PA

Cable/line

PHŒN

X

1412058

https://www.phoenixcontact.com/au/products/1412058

External cable diameter	7 mm 12 mm
Connection method	Push-in-/Spring-cage connection

Environmental and real-life conditions

Ambient conditions	
Degree of protection	IP65
	IP67
Ambient temperature (operation)	-25 °C 80 °C

Standards and regulations

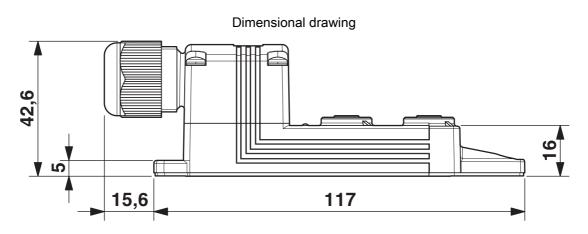
M12		
Standard designation	M12 connector	
Standards/specifications	IEC 61076-2-101	

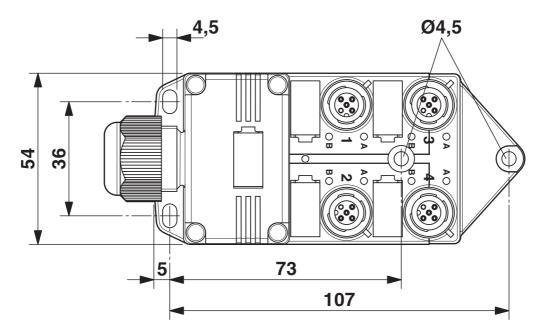
PHŒNIX CONTACT

1412058

https://www.phoenixcontact.com/au/products/1412058

Drawings



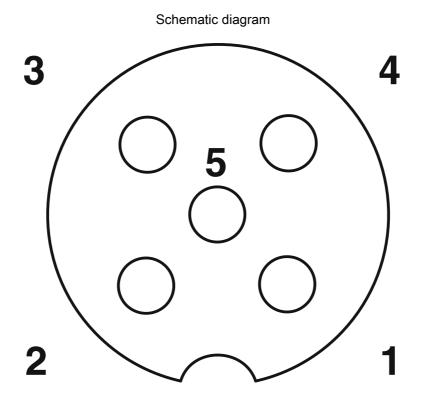


IPHŒN



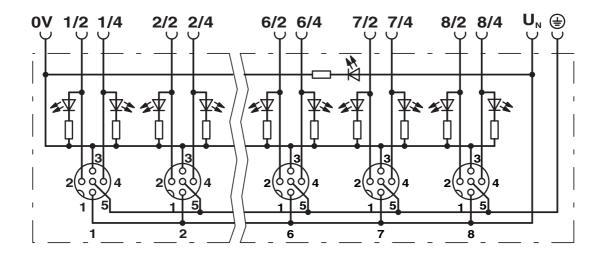
1412058

https://www.phoenixcontact.com/au/products/1412058



M12 slot, socket, 5-pos.

Circuit diagram





1412058

https://www.phoenixcontact.com/au/products/1412058

Approvals

🌣 To download certificates, visit the product detail page: https://www.phoenixcontact.com/au/products/1412058

.91	CUL Recognized Approval ID: E118976				
		Nominal voltage U _N	Nominal current I _N	Cross section AWG	Cross section mm ²
		-	24 A	- 8	-

71	UL Recognized Approval ID: E118976				
		Nominal voltage U _N	Nominal current I _N	Cross section AWG	Cross section mm ²
		24 V	8 A	-	-

1412058

https://www.phoenixcontact.com/au/products/1412058



Classifications

ECLASS

	ECLASS-13.0	27440111	
E	ГІМ		
	ETIM 9.0	EC003558	
UNSPSC			
	UNSPSC 21.0	31251500	

1412058

https://www.phoenixcontact.com/au/products/1412058

PHŒNIX CONTACT

Environmental product compliance

EU RoHS

Fulfills EU RoHS substance requirements	Yes, No exemptions
China RoHS	
Environment friendly use period (EFUP)	EFUP-E
	No hazardous substances above the limits
EU REACH SVHC	
REACH candidate substance (CAS No.)	No substance above 0.1 wt%

Phoenix Contact 2025 © - all rights reserved https://www.phoenixcontact.com

PHOENIX CONTACT PTY Ltd Unit 7, 2-8 South Street Rydalmere NSW 2116 1300 786 411 customerservice@phoenixcontact.com.au