

3248005

https://www.phoenixcontact.com/au/products/3248005

Please be informed that the data shown in this PDF document is generated from our online catalog. Please find the complete data in the user documentation. Our general terms of use for downloads are valid.



Fuse modular terminal block, fuse type: Glass / ceramics / ..., fuse type: $G / 5 \times 20$, nom. voltage: 24 V, nominal current: 6.3 A, connection method: Screw connection, Rated cross section: 4 mm², cross section: 0.14 mm²- 6 mm², mounting type: NS 35/7,5, NS 35/15, color: black

Your advantages

- · An extremely compact design
- · Test pick-off on both sides in the fuse lever

Commercial data

Item number	3248005
Packing unit	50 pc
Minimum order quantity	50 pc
Sales key	BE1134
Product key	BE1134
Catalog page	Page 161 (C-1-2019)
GTIN	4046356585187
Weight per piece (including packing)	17.084 g
Weight per piece (excluding packing)	17.084 g
Customs tariff number	85369095
Country of origin	DE



3248005

https://www.phoenixcontact.com/au/products/3248005

Technical data

Notes

General	The current is determined by the fuse used, the voltage by the selected LED. If the fuse is faulty, the downstream circuit will not be disconnected.
---------	---

Product properties

Number of connections 2	
Number of connections	
Number of rows 1	
Potentials 1	

Insulation characteristics

Overvoltage category	III
Degree of pollution	3

Electrical properties

Fuse type	Glass / ceramics /	
Rated surge voltage	4 kV	
Maximum power dissipation for nominal condition	1.02 W	
Fuse	G / 5 x 20	
LED voltage range	12 V AC/DC 60 V AC/DC	
LED current range	0.09 mA 0.49 mA	
Maximum power dissipation	max. 1.6 W (with single arrangement of the fuse terminal block in the event of overload)	
	max. 1.6 W (With interconnected arrangement of several fuse terminal blocks in the event of overload)	
	max. 4 W (with single arrangement of the fuse terminal block in the event of a short-circuit)	
	max. 2.5 W (With interconnected arrangement of several fuse terminal blocks in the event of a short-circuit)	

Input data

LED voltage range	12 V AC/DC 60 V AC/DC

Connection data

Number of connections per level	2
Nominal cross section	4 mm²
Screw thread	M3
Tightening torque	0.6 0.8 Nm
Stripping length	9 mm
Internal cylindrical gage	A4
Connection in acc. with standard	IEC 60947-7-3



3248005

https://www.phoenixcontact.com/au/products/3248005

Conductor cross section rigid	0.14 mm² 6 mm²
Cross section AWG	26 10 (converted acc. to IEC)
Conductor cross section flexible	0.14 mm² 6 mm²
Conductor cross section, flexible [AWG]	26 10 (converted acc. to IEC)
Conductor cross-section flexible (ferrule without plastic sleeve)	0.25 mm² 4 mm²
Flexible conductor cross section (ferrule with plastic sleeve)	0.14 mm² 4 mm²
2 conductors with same cross section, solid	0.14 mm² 1.5 mm²
2 conductors with same cross section, flexible	0.14 mm² 1.5 mm²
2 conductors with same cross section, flexible, with ferrule without plastic sleeve	0.14 mm² 1.5 mm²
2 conductors with the same cross section, flexible, with TWIN ferrule with plastic sleeve	0.5 mm² 1.5 mm²
Nominal current	6.3 A
Maximum load current	6.3 A (the current is determined by the fuse used)
Nominal voltage	24 V
Nominal cross section	4 mm²

Dimensions

Width	6.2 mm
Height	57.8 mm
Depth on NS 35/7,5	75.6 mm
Depth on NS 35/15	83.13 mm

Material specifications

Color	black (RAL 9005)
Flammability rating according to UL 94	V0
Insulating material group	1
Insulating material	PA
Static insulating material application in cold	-60 °C
Temperature index of insulation material (DIN EN 60216-1 (VDE 0304-21))	125 °C
Relative insulation material temperature index (Elec., UL 746 B)	130 °C
Fire protection for rail vehicles (DIN EN 45545-2) R22	HL 1 - HL 3
Fire protection for rail vehicles (DIN EN 45545-2) R23	HL 1 - HL 3
Fire protection for rail vehicles (DIN EN 45545-2) R24	HL 1 - HL 3
Fire protection for rail vehicles (DIN EN 45545-2) R26	HL 1 - HL 3
Calorimetric heat release NFPA 130 (ASTM E 1354)	27,5 MJ/kg
Surface flammability NFPA 130 (ASTM E 162)	passed
Specific optical density of smoke NFPA 130 (ASTM E 662)	passed
Smoke gas toxicity NFPA 130 (SMP 800C)	passed

Mechanical properties

Mechanical data



3248005

https://www.phoenixcontact.com/au/products/3248005

Open side panel	No
nvironmental and real-life conditions	
Ambient conditions	
Ambient conditions	
Ambient temperature (operation)	-60 °C 110 °C (Operating temperature range incl. self-heating; for max. short-term operating temperature, see RTI Elec.)
Ambient temperature (storage/transport)	-25 °C 60 °C (for a short time, not exceeding 24 h, -60 °C to +70 °C)
Ambient temperature (assembly)	-5 °C 70 °C
Ambient temperature (actuation)	-5 °C 70 °C
Permissible humidity (operation)	20 % 90 %
Permissible humidity (storage/transport)	30 % 70 %
andarda and regulations	
andards and regulations	
Connection in acc. with standard	IEC 60947-7-3
ounting	
ounting	
Mounting type	NS 35/7,5
	NS 35/15

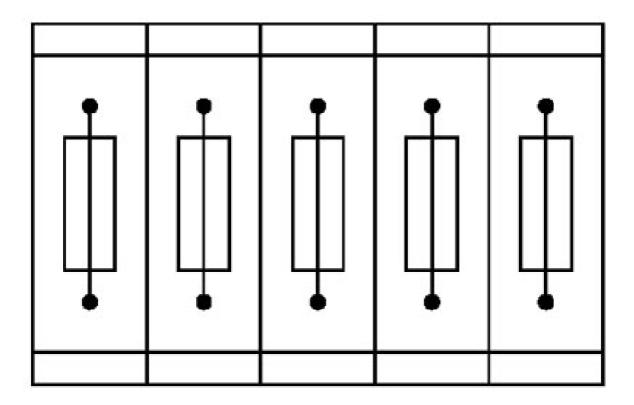


3248005

https://www.phoenixcontact.com/au/products/3248005

Drawings

Application drawing



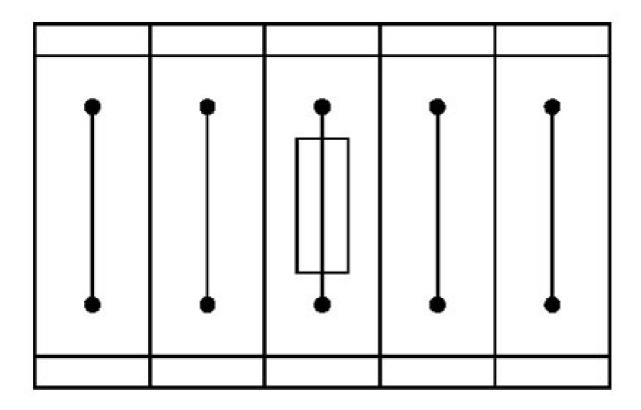
Fuse terminal blocks in interconnected arrangement, block consisting of 5 fuse terminal blocks



3248005

https://www.phoenixcontact.com/au/products/3248005

Application drawing

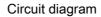


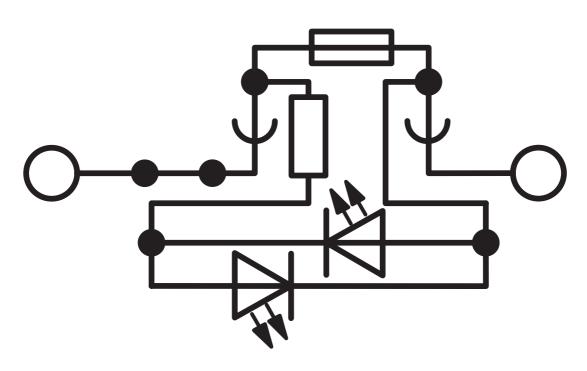
Fuse terminal block in single arrangement, block consisting of one fuse terminal block and 4 feed-through terminal blocks



3248005

https://www.phoenixcontact.com/au/products/3248005







3248005

https://www.phoenixcontact.com/au/products/3248005

Classifications

			\sim	
_	_,	┑	.)	

	ECLASS-13.0	27250113
ETIM		
	ETIM 9.0	EC000899
UNSPSC		
	UNSPSC 21.0	39121400



3248005

https://www.phoenixcontact.com/au/products/3248005

Environmental product compliance

EU RoHS

Fulfills EU RoHS substance requirements	Yes
Exemption	6(c)
China RoHS	
Environment friendly use period (EFUP)	EFUP-50
	An article-related China RoHS declaration table can be found in the download area for the respective article under "Manufacturer declaration". For all articles with EFUP-E, no China RoHS declaration table issued and required.
EU REACH SVHC	
REACH candidate substance (CAS No.)	Lead(CAS: 7439-92-1)
SCIP	2cc5510b-58d7-4092-9e2a-dfdc1d5fd465

Phoenix Contact 2025 @ - all rights reserved https://www.phoenixcontact.com

PHOENIX CONTACT PTY Ltd Unit 7, 2-8 South Street Rydalmere NSW 2116 1300 786 411 customerservice@phoenixcontact.com.au