

2902832

https://www.phoenixcontact.com/au/products/2902832

Please be informed that the data shown in this PDF document is generated from our online catalog. Please find the complete data in the user documentation. Our general terms of use for downloads are valid.



The configurable frequency transducer is suitable for the connection of NAMUR proximity sensors as well as for sensors with NPN and PNP outputs. Configurable via DIP switch and teach-in wheel. Screw connection, standard configuration.

Product description

The configurable 3-way isolated frequency transducer is suitable for the connection of NAMUR proximity sensors (IEC 60947-5-6 and EN 50227) as well as for sensors with NPN and PNP outputs that generate a frequency signal.

The measured values are converted into a linear current or voltage signal.

The device is configured via DIP switches. Alternatively, the frequency range can be configured with extended options via the teach-in wheel. The measuring transducer supports fault monitoring.

Commercial data

Item number	2902832
Packing unit	1 pc
Minimum order quantity	1 pc
Sales key	DK1136
Product key	DK1136
Catalog page	Page 109 (C-7-2015)
GTIN	4046356682367
Weight per piece (including packing)	116.9 g
Weight per piece (excluding packing)	114.7 g
Customs tariff number	85437090
Country of origin	DE



2902832

https://www.phoenixcontact.com/au/products/2902832

Technical data

Notes

Litilization	

EMC note	EMC: class A product, see manufacturer's declaration in the
	download area

Product properties

Product type	Frequency value transformer
Product family	MINI Analog
No. of channels	1
Operating elements	Press/slide button
Configuration	DIP switches
Insulation characteristics	
Overvoltage category	II
Pollution degree	2

System properties

Functionality

Configuration	DIP switches

Electrical properties

Electrical isolation	3-way isolation
Electrical isolation between input and output	yes
Protective circuit	Transient protection
Step response (0–99%)	< 35 ms (At f > 500 Hz)
Maximum temperature coefficient	0.01 %/K
Transmission error in the set measuring range	0.1 %

Electrical isolation Input/output/power supply

Rated insulation voltage	50 V AC/DC	
Test voltage	1.5 kV AC (50 Hz, 60 s)	
Insulation	Basic insulation in accordance with IEC/EN 61010	

Supply

• • •	
Supply voltage range	9.6 V DC 30 V DC (The DIN rail connector (ME 6,2 TBUS-2 1,5/5-ST-3,81 GN, item no. 2869728) can be used to bridge the supply voltage. It can be snapped onto a 35 mm DIN rail in accordance with EN 60715)
Typical current consumption	< 28 mA (at I_{OUT} = 20 mA, 24 V DC, load 500 Ω)
Power consumption	< 800 mW (at I _{OUT} = 20 mA, 9.6 V DC, load 500 Ω)

Input data

Measurement: Frequency



2902832

https://www.phoenixcontact.com/au/products/2902832

Configurable/programmable	Yes
Available input sources	NPN/PNP transistor outputs
	NAMUR initiators
	Floating relay contact (dry contact)
Max. voltage input signal	30 V (incl. DC voltage)
Frequency measuring range	0.002 Hz 20 kHz (DIP switch)
	0.002 Hz 80 kHz (Teach-in wheel)
Signal	
Number of inputs	1
Input signal	Frequency

Output data

Signal: Voltage/current

Number of outputs	1
Configurable/programmable	Yes
Voltage output signal	0 V 5 V
	1 V 5 V
	0 V 10 V
	10 V 0 V
Max. voltage output signal	≈ ╵ ╚╚
Current output signal	0 mA 20 mA
	4 mA 20 mA
	20 mA 0 mA
	20 mA 4 mA
Max. current output signal	24.6 mA
Load/output load voltage output	≥ 10 kΩ
Load/output load current output	500 Ω (20 mA)
Ripple	< 20 mV _{PP}
	< 20 mV _{PP} (500 Ω)

Connection data

Connection method	Screw connection
Stripping length	12 mm
Screw thread	M3
Conductor cross section rigid	0.2 mm² 2.5 mm²
Conductor cross section flexible	0.2 mm² 2.5 mm²
Conductor cross section AWG	26 12

Signaling

Status display	LED (red)	

Dimensions



2902832

https://www.phoenixcontact.com/au/products/2902832

Dimensional drawing	93.1
Width	6.2 mm
Height	93.1 mm
Depth	101.2 mm

Material specifications

Color	green (RAL 6021)
Housing material	PBT
Fire protection for rail vehicles (DIN EN 45545-2) R22	HL 1 - HL 2
Fire protection for rail vehicles (DIN EN 45545-2) R23	HL 1 - HL 2
Fire protection for rail vehicles (DIN EN 45545-2) R24	HL 1 - HL 2

Environmental and real-life conditions

Ambient conditions

Degree of protection	IP20
Ambient temperature (operation)	-20 °C 65 °C
Ambient temperature (storage/transport)	-40 °C 85 °C
Altitude	≤ 2000 m
Permissible humidity (operation)	5 % 95 % (non-condensing)

Approvals

\sim	_
U	_

Certificate	CE-compliant
UKCA	
Certificate	UKCA-compliant
UL, USA/Canada	
Identification	UL 508 Listed
	Class I, Div. 2, Groups A, B, C, D T4
	Class I, Zone 2, Group IIC
Shipbuilding approval	
Certificate	DNV GL TAA00002R0
Shipbuilding data	
Temperature	В
Humidity	В
Vibration	В



2902832

https://www.phoenixcontact.com/au/products/2902832

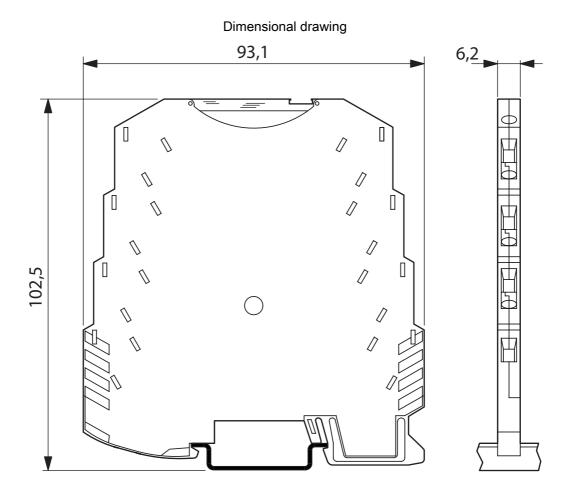
EMC	A
Enclosure	Required protection according to the Rules shall be provided upon installation on board
лС data	
Electromagnetic compatibility	Conformance with EMC directive
Noise immunity	EN 61000-6-2
Note	When being exposed to interference, there may be minimal deviations.
Noise emission	
Standards/regulations	EN 61000-6-4
Electrostatic discharge	
Standards/regulations	EN 61000-4-2
Electrostatic discharge	
Comments	Safety measures must be taken to prevent electrostatic discharge.
Electromagnetic HF field	
Designation	Electromagnetic RF field
Standards/regulations	EN 61000-4-3
Typical deviation from the measuring range final value	0.1 %
Fast transients (burst)	
Designation	Fast transients (burst)
Standards/regulations	EN 61000-4-4
Typical deviation from the measuring range final value	2 %
Surge current load (surge)	
Standards/regulations	EN 61000-4-5
,	
Conducted interference Designation	Conducted interferences
Standards/regulations	EN 61000-4-6
Typical deviation from the measuring range final value	0.3 %
	0.0 /0
andards and regulations	
Electrical isolation	3-way isolation
ounting	
Mounting type	DIN rail mounting
Assembly note	The DIN rail connector can be used for bridging the supply voltage. It can be snapped onto a 35 mm EN 60715 DIN rail.
Mounting position	any



2902832

https://www.phoenixcontact.com/au/products/2902832

Drawings

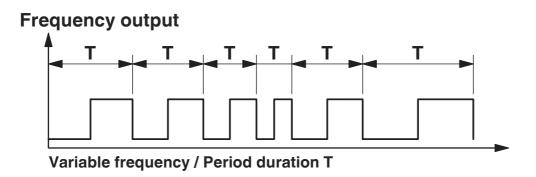




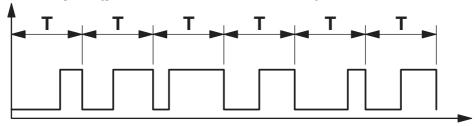
2902832

https://www.phoenixcontact.com/au/products/2902832

Diagram



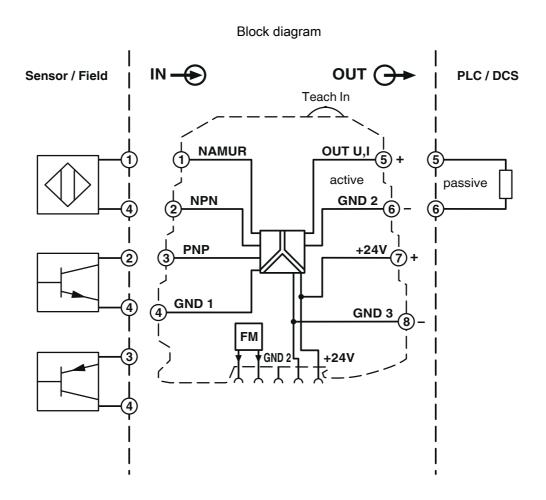
PWM output (pulse width modulation)





2902832

https://www.phoenixcontact.com/au/products/2902832





2902832

https://www.phoenixcontact.com/au/products/2902832

Approvals

🌣 To download certificates, visit the product detail page: https://www.phoenixcontact.com/au/products/2902832



DNV GL

Approval ID: TAA00002R0



UL Listed

Approval ID: E238705



cUL Listed

Approval ID: E238705



cUL Listed

Approval ID: E199827



UL Listed

Approval ID: FILE E 199827



2902832

https://www.phoenixcontact.com/au/products/2902832

Classifications

ECLASS			
	ECLASS-13.0	27210128	
ETIM			
	ETIM 9.0	EC002918	
U١	NSPSC		
	UNSPSC 21.0	39121000	



2902832

https://www.phoenixcontact.com/au/products/2902832

Environmental product compliance

EU RoHS

Fulfills EU RoHS substance requirements	Yes
Exemption	7(a), 7(c)-l
China RoHS	
Environment friendly use period (EFUP)	EFUP-50
	An article-related China RoHS declaration table can be found in the download area for the respective article under "Manufacturer declaration". For all articles with EFUP-E, no China RoHS declaration table issued and required.
EU REACH SVHC	
REACH candidate substance (CAS No.)	Lead(CAS: 7439-92-1)
	2,2',6,6'-tetrabromo-4,4'-isopropylidenediphenol(CAS: 79-94-7)
SCIP	343b353d-cae5-41f8-b03c-b880e96783c7

Phoenix Contact 2025 @ - all rights reserved https://www.phoenixcontact.com

PHOENIX CONTACT PTY Ltd Unit 7, 2-8 South Street Rydalmere NSW 2116 1300 786 411 customerservice@phoenixcontact.com.au